



aerospace
climate control
electromechanical
filtration
fluid & gas handling
hydraulics
pneumatics
process control
sealing & shielding





Marine Filtration Systems







Table of Contents

Troubleshooting Guide	3
SNAPP Fuel Filter Water Separator	4
Turbine Series	5-9
Diesel Spin-on Series	10-11
Fuel Conditioning Modules	12
Filter Funnels	12
Gasoline Spin-on Series	13-14
High Capacity Fuel Filtration	15
Fuel Dispensing/Polishing	16-17
Crankcase Filtration (CCV Systems)	18-20
Air Filters/Silencers	19-21
Fuel/Air Separators (Lifeguard)	22
Parker Marine Hose	23
Water Detection Probes & Modules	24-25
Accessories	26
Product Information	27











If It's Not A Genuine Racor Filter,

you could be asking for trouble...

Issue	Concerns With Competitor Copies	Racor Commitment to Quality
Blocked Filter	Low quality media will perform poorly and can block 70% sooner than Racor media.	Racor uses propriety Aquabloc [®] media that meets or exceeds water removal and particle efficiency requirements for OEM fuel injection systems.
Bypassing	Poorly constructed filters may bypass internally allowing dirty fuel and water to reach the engine.	Racor uses high quality materials and production processes to ISO/TS16949 to eliminate bypass problems.
Split Or Leaking Seals	Poor quality seals will swell excessively, leak, and may deteriorate within the service period.	Racor uses high quality automotive grade gaskets and seals that are compatible with B20 bio-diesel (i.e. NBR, HNBR, and Viton®).
Dirty Fuel Reaching Engine	Inefficient filters will not protect the engine.	Racor replacement filters will perform as designed for the application.
Water In Fuel Reaching Engine	Very few, if any, copycat filters perform to original equipment specifications.	Racor uses the same media and materials in original equipment and replacement filters.
Cold Conditions	Poor quality pump diaphragms and seals will harden and cause leaking.	Racor uses high quality materials that are rated for operating temperatures of -40° to +255°F (-40° to +124°C).
Cracked Head Casting	Poor quality head castings cannot cope with extreme environmental conditions and vibrations.	Racor products are validated under extreme vibration and climatic conditions.
Contains Banned Substances	Some copy filters contain banned substances in the canister coating and plating.	Racor canisters contain no banned substances and are validated under extreme salt spray and climatic conditions.
Cracked Clear Bowl	Copycat filter bowls are often made from poor quality material that will crack under extreme temperature, chemical exposure, or continuous vibrations.	Racor uses a unique durable clear plastic bowl material with high clarity, excellent UV protection, low and high temperature resistance, is impact resistant, and is impervious to all fuel types.
Filter Accessories	Unauthorized Racor copies do not always offer accessories. If they do, they are likely not tested.	Racor has a wide range of filter accessories that are validated for integrity, EMC compatibility, and safety.

SNAPP. The fuel filter change that changes everything.


SNAPP is big protection for small engines with fuel flows up to 40 gph and makes every filter change literally a snap. Fast, easy, clean. No tools are needed – when it's time for service, simply snap in a new filter. Simple installation and a patented priming system mean that protecting your engine investment is now ... a SNAPP.



Fast, easy, clean, SNAPP is a fuel filter change for the better.

The world turns to Racor for filtration solutions that provide ultimate protection from water and solid contamination. This is filtration that includes two innovations often copied but never quite duplicated - the powerful protection of patented, world-class Aquabloc® filter media and, the Racor trademark, a clear bowl that allows for at-a-glance inspection of fuel system integrity.





Part #	Description	
23281-02	Fuel Filter with Bracket - 2 Micron	
23281-10	Fuel Filter with Bracket - 10 Micron	Maximum Flow Rate
23281-30	Fuel Filter with Bracket - 30 Micron	Aguabloc Micron Rating
R23280-02	Fuel Filter - Service - 2 Micron	Height
R23280-10	Fuel Filter - Service - 10 Micron	Width
R23280-30	Fuel Filter - Service - 30 Micron	Depth
23299-02	Fuel Filter with Bracket - with Drain - 2 Micron	Water Sump Capacity
23299-10	Fuel Filter with Bracket - with Drain - 10 Micron	Bracket Material
23299-30	Fuel Filter with Bracket - with Drain - 30 Micron	Port Size
R23298-02	Fuel Filter - Service - with Drain - 2 Micron	Quick-Connect Fittings
R23298-10	Fuel Filter - Service - with Drain - 10 Micron	Rated Pressure
R23298-30	Fuel Filter - Service - with Drain - 30 Micron	Water Removal Efficience
Part #	SNAPP Fittings	Rated Temperature Range
RK23319	90° Quick-Connect Fitting Kit, 3/8" x 3/8"	
RK23320	Straight Quick-Connect Fitting Kit, 3/8" x 5/16"	
RK23321	90° Quick-Connect Fitting Kit, 3/8" x 5/16"	

Specif	ications
Maximum Flow Rate	2 micron - 40 gph (151 lph) 10 micron - 34 gph (129 lph) 30 micron - 26 gph (100 lph)
Aquabloc Micron Rating	2, 10, or 30 micron
Height	7.8" (198 mm)
Width	3.8" (97 mm) at bracket
Depth	4.1" (104 mm)
Water Sump Capacity	3.4 oz. (100 ml)
Bracket Material	Stainless Steel
Port Size	3/8" (9.5 mm)
Quick-Connect Fittings	3/8" (9.5 mm) (per SAE J2044)
Rated Pressure	50 PSI (3.5 bar)
Water Removal Efficiency	99%
Rated Temperature Range	-20° to 150°F (-29° to 66°C)

Fuel Filtration



Duplex units offer mariners the peace-of-mind of having a clean filter in reserve. Rough seas can stir up tank sediment which will quickly clog a single fuel filter. With Racor, a simple turn of a valve puts a clean filter back on-line. Servicing of the clogged filter can then be preformed even with the engine running.



Legendary Diesel Fuel Filtration

When engines demand heavy-duty, high-capacity water separation and fuel filtration, the Turbine Series is the most complete, efficient, and reliable engine protection you can install. Symbolizing Racor's continuing commitment to the science of filtration, the Turbine Series has established its position as the filter/ separator often imitated, but never equaled. Models that include an aluminum bowl or stainless steel shield meet ASTM FS1201 certification, are UL-listed, American Bureau of Shipping, Veritas, ISO 10088, and USCG accepted. For severe service, all-metal bowls should be specified.

Paired with our famous and genuine Aquabloc* filters, the Racor Turbine Series is still the preferred brand for serious sailors globally.

Make certain that you replace your Turbine Series assemblies only with Genuine Racor Aquabloc* filters. While many others try to imitate the construction and performance of Aquabloc* filters, only the genuine article delivers the fit and performance specified by engine manufacturers, and guarantees that your Racor filter/water separator will deliver the protection you count on.

For convenience, end-caps are color-coded for easy identification and application.

Red = 30 micron, primary filtration.

Blue = 10 micron, secondary filtration.

Brown = 2 micron, final filtration.

The top cap includes handles for easy servicing and a filter bypass button for emergencies.

Aquabloc[®] media is ablend of high-grade cellulose compounded with engineered fibers, and a special chemical treatment. Water will not cling to the filter, Aquabloc[®] repels it.

Aquabloc® Filters

Besides removing asphaltenes, water, gums, and varnishes, Aquabloc filters out tiny particles of dirt and algae from diesel fuel. Aquabloc filters have polymer end-caps that will not corrode, ever.

With an Aquabloc* replacement filter, you get a complete kit with all the seals you need. And not just any seals, but speciallyformulated, Racor-engineered seals.

Always carry extra Racor fuel filters as one tankful of dirty fuel can quickly clog a filter.

Many Racor filters include an emergency bypass.



The Inside Story

As fuel enters, it moves past the internal check valve, then through the turbine centrifuge where it flows in a spiraling direction, spinning off large particulates and water droplets. Being heavier than fuel, the large particulates and water droplets fall to the bottom of the bowl.

2 Smaller water droplets bead-up along and on the sides of the internal components and on the surface of the Aquabloc® filter.

When large enough, they too fall into the high-capacity bowl to be drained as needed.

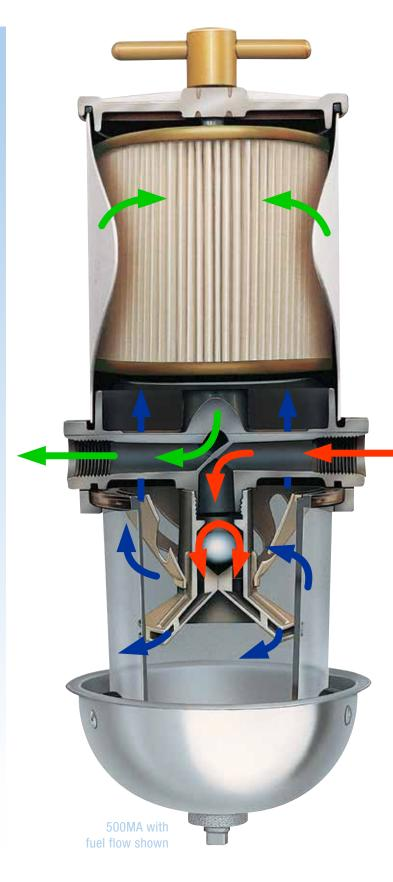
3 Besides repelling water, asphaltenes, algae, rust, and tiny solids from fuel.

Aquabloc® Synergy filters are waterproof, so they remain effective longer, saving you money.

Order only genuine Aquabloc® replacement filters.

2010	TM	-OR
Select Filter 2010 (500 Series),	Select a Micron	Must have
, , , , ,	Rating	in part
	SM = 2,	number
	TM = 10,	(includes
	or	o-rings)
	PM = 30	

2020N	-	02
Select Filter,		Select a Micron
2040N (900 Series),		Rating
or		02 , 10 , or 30
2020N (1000 Series)		



Electric Primer Pump Kit

Racor's electric primer pump kit can be retrofitted to many of the Racor 900 or 1000 Turbine Series fuel filters/water separators already in service.

The filter pump is an innovative and proprietary system consisting of a 100 micron pre-screen filter, a flow bypass circuit, and an innovative roller cell pump powered by a 12 or 24 vdc Racor brushless motor.

DIESEL FUEL FILTER/WATER BEFARE

When the switch is activated the fuel is drawn into the pre-screen, then pumped through the housing, refilling the unit with fresh, clean, dry fuel.

When not in use, the filter pump system is bypassed and the Racor fuel filter/water separator functions normally.

The complete primer pump kit includes a wiring harness and controller switch.

Order Part Number:

- RKP1912 for 12 vdc systems
- **RKP1924** for 24 vdc systems



The unitized assembly is only 3.3 in. (8.4 cm) tall and kit is easily retrofitted to a 900 or 1000 series filter. For Racor duplex or triplex filter systems, only one primer pump is needed.

Note: Do not use in continuous duty applications.

Marine Turbine Series Fuel Filters











Model	500MA2/ 10/ 30	900MA2/ 10/ 30	1000MA2/ 10/ 30	75500MAX2/ 10/ 30	75900MAX2/ 10/ 30
Max. Flow Rate (One filter on-line) (Two filters on-line)	60 GPH (227 LPH) N/A	90 GPH (341 LPH) N/A	180 GPH (681 LPH) N/A	60 GPH (227 LPH) 120 GPH (454 LPH)	90 GPH (341 LPH) 180 GPH (681 LPH)
Height	11.5 in. (29.2 cm)	17.0 in. (43.2 cm)	22.0 in. (55.9 cm)	11.5 in. (29.2 cm)	17.0 in. (43.2 cm)
Width	5.8 in. (14.7 cm)	6.0 in.(15.2 cm)	6.0 in. (15.2 cm)	14.5 in (36.8 cm)	18.8 in. (47.8 cm)
Depth	4.8 in. (12.2 cm)	7.0 in. (17.8 cm)	7.0 in. (17.8 cm)	9.5 in. (24.1 cm)	11.0 in. (27.9 cm)
Weight (approx.)	4 lbs (1.8 kg)	6 lbs (2.7 kg)	17 lbs (7.7 kg)	17 lbs (7.7 kg)	23 lbs (10.4 kg)
Port Size (metric optional) ¹	3/4"-16 SAE 16 mm x 1.5	7/8"-14 SAE 22 mm x 1.5	7/8"-14 SAE 22 mm x 1.5	3/4"-16 SAE N/A	7/8"-14 SAE N/A
Clean Pres. Drop	0.3 PSI (0.02 bar)	0.34 PSI (0.02 bar)	0.49 PSI (0.03 bar)	0.70 PSI (0.05 bar)	1.7 PSI (0.12 bar)
Max. Operating Pressure ²	15 PSI (1.03 bar)	15 PSI (1.03 bar)	15 PSI (1.03 bar)	15 PSI (1.03 bar)	15 PSI (1.03 bar)
Replacement Filter	2010 Series	2040 Series	2020 Series	2010 Series	2040 Series
Overhead Clearance	4.0 in. (10.2 cm)	5.0 in. (12.7 cm)	10.0 in. (25.4 cm)	4.0 in. (10.2 cm)	5.0 in. (12.7 cm)
Ambient Temperature Range		-	40° to +255°F (-40° to +124°	C)	

Maximum Fuel Temperature

190°F (88°C)

Notes: Units are available with metal bowls, add "M" after MA, i.e. 1000MAM. 1 Use (*) for metric port threads, i.e. *500MA, *900MA, and *1000MA. 2 Vacuum installations are recommended.









Model	731000MA2/ 10/ 30	751000MAX2/ 10/ 30	771000MA2/ 10/ 30	791000MAV2/ 10/ 30
Max. Flow Rate				
(One filter on-line)	N/A	180 GPH (681 LPH)	N/A	180 GPH (681 LPH)
(Two filters on-line)	360 GPH (1363 LPH)	360 GPH (1363 LPH)	N/A	360 GPH (1363 LPH)
(Three filters on-line)	N/A	N/A	540 GPH (2044 LPH)	540 GPH (2044 LPH)
Height	22.0 in. (55.9 cm)	22.0 in. (55.9 cm)	22.0 in. (55.9 cm)	22.0 in. (55.9 cm)
Width	16.5 in. (41.9 cm)	18.0 in. (45.7 cm)	18.0 in. (45.7 cm)	21.5 in. (54.6 cm)
Depth	12.0 in. (30.5 cm)	11.0 in. (27.9 cm)	11.0 in. (27.9 cm)	11.8 in. (30.0 cm)
Weight (approx.)	26 lbs (11.8 kg)	30.lbs (13.6 kg)	39 lbs (17.7 kg)	52 lbs (23.6 kg)
Port Size	3/4"-14 NPT	7/8"-14 SAE	1"-11.5 NPT	3/4"-14 NPT
Clean Pres. Drop	1.7 PSI (0.12 bar)	3.7 PSI (0.26 bar)	1.7 PSI (0.12 bar)	2.5 PSI (0.17 bar)
Max. Operating Pressure ³	15 PSI (1.03 bar)	15 PSI (1.03 bar)	15 PSI (1.03 bar)	15 PSI (1.03 bar)
Replacement Filter	2020 Series	2020 Series	2020 Series	2020 Series
Overhead Clearance	10.0 in. (25.4 cm)	10.0 in. (25.4 cm)	10.0 in. (25.4 cm)	10.0 in. (25.4 cm)
Ambient Temperature Range	-40° to +255°F (-40° to +124°C)			

Maximum Fuel Temperature

190°F (88°C)

Notes: Units are available with metal bowls, add "M" after MA, i.e. 1000MAM. 3 Vacuum installations are recommended.

Compact and Versatile Systems for Main Propulsion and Genset Applications

Cost-Effective

Cost-effective designs for on-engine or remote mounting. Complete assemblies available in all-metal bowls.

High-Capacity

Hand-operated fuel priming pumps are integral to many Racor diesel spin-on series models, a feature that allows for removal of unwanted air from the filter and engine fuel system.

Environmentally Friendly

Metal bowls are reusable, impact-resistant, and ready for the real world. When it's time for service, only the filter is replaced—the bowl and drain plug are reused. The long lifecycle of Racor bowls saves you money and reduces the environmental impact through disposal of less material.

Note: Use metal bowl versions for all marine engine room applications.

Easy Upgrades

Water-in-fuel (WIF) sensors are available to alert operators to drain accumulated water from the bowl.


Corrosion-Resistant Construction

Advanced technology means bowls will not deteriorate from water collection, alcoholblended fuels, exposure to harsh additives, salt spray, or UV light.

Safety First

Racor's UL-listed filters meet ABYC, ASTM, ISO, and many other global standards for filters used in marine engine rooms.

Diesel Spin-on Series



Diesel Spin-on Filters

Please specify carefully – there are important differences among Spin-On Series features which effect performance and application.











Specifications	120RMAM2	120RMAM30	215RMAM	230RMAM	245RMAM
Maximum Flow Rate	15 GPH (57 LPH	15 GPH (57 LPH	15 GPH (57 LPH)	30 GPH (114 LPH)	45 GPH (170 LPH)
Maximum PSI ¹	7 PSI (0.5 bar)	7 PSI (0.5 bar)	30 PSI (2.1 bar)	30 PSI (2.1 bar)	30 PSI (2.1 bar)
Clean Pressure Drop	0.15 PSI (0.01 bar)	0.15 PSI (0.01 bar)	0.12 PSI (0.01 bar)	0.3 PSI (0.02 bar)	0.6 PSI (0.04 bar)
Port Size	1/4"-18 NPTF	1/4"-18 NPTF	1/4"-18 NPTF	1/4"-18 NPTF	1/4"-18 NPTF
Primer Pump	No	No	Yes	Yes	Yes
Replacement Filter	R12SUL	R12PUL	R15TUL	R20TUL	R25TUL
Number of Ports	4	4	3	3	3
Water Sensor Option	RK30880	E or RK23191 (Stain	less Steel - UL Liste	d/ABS Marine Type A	Approved)
Height	5.7 in. (14.5 cm)	5.7 in. (14.5 cm)	7.7 in. (19.6 cm)	9.0 in. (22.9 cm)	10.5 in. (26.7 cm)
Width	3.2 in. (8.1 cm)	3.2 in. (8.1 cm)	3.9 in. (9.9 cm)	3.9 in. (9.9 cm)	4.0 in. (10.2 cm)
Depth	3.2 in. (8.1 cm)	3.2 in. (8.1 cm)	4.0 in. (10.2 cm)	4.0 in. (10.2 cm)	4.0 in. (10.2 cm)
Weight (approx.)	1.4 lb (0.6 kg)	1.4 lb (0.6 kg)	1.2 lbs (0.5 kg)	2.0 lbs (0.9 kg)	2.2 lbs (1.0 kg)
Ambient Temp Range	-40° to +255°F (-40° to +124°C)				
Maximum Fuel Temp	190°F (88°C)				

Please specify carefully - there are important differences among Spin-On Series features which effect performance and application.

Fuel Temp











Specifications	445MAM10	460MAM10	490MAM10	4120MAM10	4120MAM30
Maximum Flow Rate	45 GPH (170 LPH)	60 GPH (227 LPH)	90 GPH (341 LPH)	120 GPH (454 LPH)	120 GPH (454 LPH)
Maximum PSI ¹	15 PSI (1.0 bar)	15 PSI (1.0 bar)	15 PSI (1.0 bar)	15 PSI (1.0 bar)	15 PSI (1.0 bar)
Clean Pressure Drop	0.2 PSI (0.01 bar)	0.3 PSI (0.02 bar)	0.4 PSI (0.03 bar)	0.5 PSI (0.03 bar)	0.5 PSI (0.03 bar)
Port Size	3/8" NPTF	3/8" NPTF	3/8" NPTF	3/4" SAE	3/4" SAE
Primer Pump	Yes	Yes	Yes	Yes	Yes
Replacement Filter	S3204TUL	S3211TUL	S3201TUL	S3201TUL	S3201PUL
Number of Ports	4	4	4	4	4
Water Sensor Option	RK30880E				
Height	9.4 in. (23.9 cm)	10.8 in. (27.4 cm)	12.8 in. (32.5 cm)	12.8 in. (32.5 cm)	12.8 in. (32.5 cm)
Width	4.5 in. (11.4 cm)	4.5 in. (11.4 cm)	4.5 in. (11.4 cm)	4.5 in. (11.4 cm)	4.5 in. (11.4 cm)
Depth	4.8 in. (12.2 cm)	4.8 in. (12.2 cm)	4.8 in. (12.2 cm)	4.8 in. (12.2 cm)	4.8 in. (12.2 cm)
Weight (approx.)	2.9 lbs (1.3 kg)	3.1 lbs (1.4 kg)	3.3 lbs (1.5 kg)	3.3 lbs (1.5 kg)	3.3 lbs (1.5 kg)
Ambient Temp Range	-40° to +255°F (-40° to +124°C)				
Maximum Fuel Temp	190°F (88°C)				

Pressure Installations are applicable up to the maximum PSI shown, vacuum installations are recommended.

Racor Aquabloc® Spin-on Fuel Filters Are Available in Color Coded 2,10, or 30 Micron Ratings.

- **P** = 30 micron, primary filtration.
- **T** = 10 micron, secondary filtration.
- S = 2 micron, final filtration.

Aquabloc® Spin-on **Fuel Filters**

Besides removing asphaltenes, water, gums, and varnishes, Aquabloc® filters out tiny particles of dirt and algae from diesel fuel.

With an Aquabloc® replacement filter, you get a complete kit with all the seals you need. And not just any seals, but specially-formulated, Racorengineered seals.

Always carry extra Racor fuel filters as one tankful of dirty fuel can quickly clog a filter.



Fuel Conditioning Modules



Product Specifications		
Max. Flow Rate	60 GPH (220 LPH)	
No. of Ports	2	
Port Size	M16-1.5 ORB	
Water Sensor	Standard	
Micron Rating	10	
Operating Voltage	12V and 24V	

Available Part Numbers				
P510MAM	FF/WS, 10 micron			
R58065-2	2 micron Replacement Element			
R58065-10	10 micron Replacement Element			
R58065-30	30 micron Replacement Element			
RK 20725	12V Water Detection			
RK 20725-24	24V Water Detection			
RK 12870	12V Water Detection w/ Buzzer			
RK 12871	24V Water Detection w/ Buzzer			



The New Racor Fuel Polisher removes contamination at the source - the fuel tank.

Most filtration solutions block contamination as it moves through the fuel system on the way to the engine.

As contamination builds, fuel filters will choke leading to inadequate fuel delivery to the engine, damage to injectors and other engine components, increased emissions, and decreased performance.

The Racor fuel polisher removes contamination from the fuel tank allowing the fuel system to run at peak performance.

By setting up a new fuel circuit around the fuel tank contaminates such as water, dirt and rust will be removed from the fuel delivery circuit, resulting in increased filter life, better performance, and less downtime to change filters.

Filter Funnels

Racor Filter Funnel (RFF) is a heavyduty, fast-flow, filter-in-a-funnel that separates damaging free water and contaminants from gasoline, diesel, heating oil, and kerosene.

The RFF family of products is capable of removing free water and solids down to 50 micron and allows you to visually inspect the integrity of your fuel supply as you refuel.

The RFF family is manufactured using industrial-grade black electro-conductive polypropylene. Carbon powder is injected into the plastic so that the RFF will conduct static electricity. The grounding capability of the RFF is an important safety feature. Always use proper fuel handling procedures and follow local, state, and federal regulations.









Specifications	RFF1C	RFF3C	RFF8C	RFF15C
Max. Flow Rate	2.5 GPM (9.4 LPM)	3.5 GPM (13.2 LPM)	5 GPM (18.9 LPM)	12 GPM (45.4 LPM)
Micron Rating	50 micron	50 micron	50 micron	50 micron
Height	6.0 in. (15.2 cm)	9.0 in. (22.9 cm)	10.0 in. (25.4 cm)	10.0 in. (25.4 cm)
Diameter	3.5 in. (8.9 cm)	5.5 in. (14.0 cm)	8.5 in. (21.6 cm)	8.5 in. (21.6 cm)
Weight	0.2 lb (0.09 kg)	0.3 lb (0.14 kg)	0.6 lb (0.27 kg)	1.0 lb (0.45 kg)

Caution for Users: Petroleum products flowing over a plastic surface generate static electricity. Caution should be taken to ensure that the RFF is grounded to reduce static electricity buildup and reduce the chance of explosions or fire. Electrically bond the funnel by using a wire with a metal clip on each end and clamp one to the upper rim of the funnel and the other to the fueling source. For example, the metal gas can or nozzle from the pump.



Every Time You Squeeze The Trigger, You Threaten Your Engine's Life.

No matter how carefully gasoline is handled or stored, dirt, rust, gums, algae, and water are going to find their way in, and just a few drops can leave you dead in the water. Racor gasoline fuel filter/water separators with Aquabloc® media remove virtually 100% of damaging water and solids, allowing engines to run with more power and greater efficiency. Install a Racor mounting head or spin directly onto your existing filter head to protect your engine and improve its performance. Spin on a Racor fuel filter/water separator, for the life of your engine.

The Most Complete

Protection on the Water

Being on the water is fun, having water in your fuel is not. And more than ever today's high-performance gasoline inboard and outboard engines require clean, dry fuel. Racor filters offer the improved features and peace-of-mind that come with our quality fuel filter/water separators.

- Clear contaminant collection bowl with drain valve for outboards only
- 10 micron Aquabloc® media is standard
- High capacity and long life
- Rated 98% efficient at 10 micron per SAE test procedures
- Corrosion-resistant construction.
- Metal bowl units for inboard powered boats meet 33 CFR and USCG regulations
- Meets ABYC standard for gasoline-powered vessels
- New 2 micron option

Integral primer

for outboards

pump versus the old primer bulb



Racor innovation leads the market again. The new 490R-RAC-01 gasoline fuel filter/water separator with integral primer pump (for outboards only) eliminates the need to install a primer bulb in the fuel line.

















Specifications	120R-RAC-01	120R-RAC-02	320R-RAC-01	320R-RAC-02	490R-RAC-01	660R-RAC-01	660R-RAC-02	3120R-RAC-32
Max. Flow Rate	30 GPH (114 LPH)	30 GPH (114 LPH)	60 GPH (227 LPH)	60 GPH (227 LPH)	90 GPH (341 LPH)	90 GPH (341 LPH)	90 GPH (341 LPH)	120 GPH (454 LPH)
Filter (10 micron) (2 micron)	S3240 N/A	S3240TUL N/A	\$3227 \$3228\$UL	S3228TUL S3228SUL	\$3227 \$3228\$UL	S3232 N/A	S3232TUL N/A	S3232TUL N/A
Center Threads	M18 x 1.5	M18 x 1.5	1"-14	1"-14	1"-14	1"-14	1"-14	1"-14
Port Size	1/4"-18 NPTF	1/4"-18 NPTF	1/4"-18 NPTF	1/4"-18 NPTF	3/8"-18 NPTF	3/8"-18 NPTF	3/8"-18 NPTF	1/2"-14 NPTF
Height	6.5 in. (16.5 cm)	6.0 in. (15.2 cm)	9.4 in. (23.9 cm)	9.0 in. (22.9 cm)	9.9 in. (25.1 cm)	11.0 in. (27.9 cm)	10.5 in. (26.7 cm)	10.4 in. (26.4 cm)
Width	3.2 in. (8.1 cm)	3.2 in. (8.1 cm)	4.0 in. (10.2 cm)	4.0 in. (10.2 cm)	4.5 in. (11.4 cm)	4.2 in. (10.7 cm)	4.2 in. (10.7 cm)	4.0 in. (10.2 cm)
Depth	3.2 in. (8.1 cm)	3.2 in. (8.1 cm)	4.0 in. (10.2 cm)	4.0 in. (10.2 cm)	4.8 in. (12.2 cm)	4.5 in. (11.4 cm)	4.5 in. (11.4 cm)	5.0 in. (12.7 cm)
Weight (approx.)	1.1 lbs (0.5 kg)	1.2 lbs (0.5 kg)	2.0 lbs (0.9 kg)	2.0 lbs (0.9 kg)	2.6 lbs (1.2 kg)	3.0 lbs (1.4 kg)	3.0 lbs (1.4 kg)	2.0 lbs (0.9 kg)
Clean Pressure Drop	0.2 PSI (0.01 bar)	2 PSI (0.01 bar) 0.2 PSI (0.01 bar) 0.6 PSI (0.04 bar) 0.6 PSI (0.04 bar) 0.6 PSI (0.04 bar) 0.6 PSI (0.07 bar) 0.6 PSI (0.04 bar) 0.6 PSI (0.04 bar) 0.2 PSI (0.01 bar)						
Max. Working Pressure ¹	7.0 PSI (0.5 bar)	7.0 PSI (0.5 bar)	7.0 PSI (0.5 bar)	7.0 PSI (0.5 bar)	7.0 PSI (0.5 bar)	7.0 PSI (0.5 bar)	7.0 PSI (0.5 bar)	7.0 PSI (0.5 bar)
Service Clearance (under bowl)	1.0 in. (2.5 cm)	1.0 in. (2.5 cm)						
Ambient Temp Range	-40° to +255°F (-40° to +124°C)							
Max. Fuel Temperature	190°F (88°C)							

¹ Pressure installations are acceptable up to the maximum PSI shown. Racor filter/separators will not separate oil from gasoline in blended fuel mixtures.

Upgrade Your Gasoline Filter

Convenient Spin-ons

Now, owners of inboard or outboard engines can get smoother operation and longer life—all in one easy spin, onto their existing engine filter heads. There's a choice of rugged, reusable clear bowls with selfventing drains (for outboard applications), or a metal bowl with drain plug (for inboard applications). Metal bowls are UL Listed and USCG accepted.

	PFF5510	Replaces Mercury, Mercruiser, Yamaha, Suzuki, Honda, and Tohatsu. 10 micron. 11/16"-16 Center Thread	Inboard or Outboard
Spental Spenta	B32020MAM	Replaces quicksilver. Also fits: SMI, Sierra, Aquapower, and other filter heads (comes with a metal bowl–shown above). 10 micron. 11/16"-16 Center Thread	Inboard or Outboard
TALL STATE OF THE PARTY OF THE	S3220TUL ¹	Replacement filter for B32020MAM. 10 micron. 11/16″-16 Center Thread	Inboard or Outboard
1	B32021MAM	Replaces OMC. UL Recognized (comes with a metal bowl). 10 micron. 1"-12 Center Thread	Inboard or Outboard
Marie	S3221TUL	Replacement filter for B32021MAM. 10 micron. 1″-12 Center Thread	Inboard or Outboard
STATE OF THE PARTY	B32013	Replaces Quicksilver, Yamaha, Suzuki, SMI, Volvo Penta, Sierra, AquaPower, and other filter heads, comes with clear bowl. 10 micron. 11/16"-16 Center Thread	Outboard
\$3213	S3213	Replacement filter for B32013. 10 micron. 11/16″-16 Center Thread	Outboard
71285	B32014	Replaces OMC (comes with a clear bowl). 10 micron. 1"-12 Center Thread	Outboard
71255	S3214	Replacement filter for B32014. 10 micron. 1″-12 Center Thread	Outboard

¹ Optional 2 micron filter (S3220SUL).

Compact Gasoline Filters for Smaller Boats and Personal Watercraft







Specifications	025-RAC-01	025-RAC-02	110A
Max. Flow Rate	25 GPH (95 LPH)	25 GPH (95 LPH)	35 GPH (132 LPH)
Media	250 micron (cleanable plastic screen)	10 micron (Aquabloc [®] filter)	10 micron (Aquabloc [®] filter)
Port Size	1/4"-18 NPTF	1/4"-18 NPTF	1/4"-18 NPTF
Dimensions	H 4.3"x D 2.1"	H 4.3" x D 2.1"	H 6" x D 3.3" x W 3.2"

800 Series Fuel Filtration









Specs	804MA	75804MA	79804MA
Flow Rate	240 GPH (908 LPH)	480 GPH (1817 LPH)	720 GPH (2725 LPH)
In/Out Ports	3/4" NPT	3/4" NPT	3/4" NPT
Height	20.6 in. (52.3 cm)	20.6 in. (52.3 cm)	20.6 in. (52.3 cm)
Width	6.7 in. (17.0 cm)	19.0 in. (48.3 cm)	27.0 in. (68.6 cm)
Depth	8.9 in. (22.6 cm)	17.8 in. (45.2 cm)	17.8 in. (45.2 cm)
Delta P	0.48 PSI (0.03 bar)		
Max Working Pres- sure	15 PSI (1.03 bar)		
Water Capacity	40.6 oz (1.2 L)		
Weight	25 lbs (11.3 kg)	60 lbs (27.2 kg)	90 lbs (40.8 kg)

Racor's compact 804MA Series diesel fuel filter/water separator, made of 100% steel construction to meet ABS and USCG requirements for marine fuel filters on classed and inspected vessels. The 804MA series are available in single, dual valved and triple valved configurations and handle fuel flow rates of 240, 480 and 720 gallons per hour, respectively; utilizing the standard Racor 2020 Series filter cartridges.

- 100% Steel Construction By ASME Certified Welders
- Stainless Steel T-handle On Steel Lid
- Steel/High Pressure Glass Water Sight-Gauge
- Steel Contaminant Sump With Steel Drain Plug
- Marine-Grade White Exterior Coating
- Durable Steel Mounting Brackets

800 Series fuel filter/water separators offer large diesel engine operators ease of maintenance and continuous engine operation.

Max Fuel Temperature







190°F (88°C)






Maximum Flow Rate 720 GPH (2725 LPH) 1080 GPH (4088 LPH) 720 GPH (2725 LPH) 1440 GPH (5451 LPH) 2160 GPH (8176 LPH) Juel Ports 1" NPT 1 " NPT 1 " NPT 1 " NPT 1 " NPT 1 1/4" NPT 1 0 PSI (0.6 bar) 10 PSI (0.6 bar) 6.0 PSI (0.41 bar) 6.0 PSI (0.42 bar) 6.0 PSI (0.42 bar) 6.0 PSI (0.42 bar) 6.0 PSI (0.42 bar) <th< th=""><th></th><th>,</th><th></th><th></th><th></th><th></th></th<>		,				
Fuel Ports 1" NPT 1 1 /4" NPT Axx Working Pressure 25 PSI (1.72 bar) 25 PSI (0.08 bar) 10 PSI (0.6 bar) 10 PSI (0.6 bar) 10 PSI (0.6 bar) 10 PSI (0.6 bar) 6.0 PSI (0.41 bar) Belgacement Filter (2) RK 22788* (3) RK 22788* RK 22610** (2) RK 22610** (3) RK 22610** Beleight 22.8 in. (57.9 cm) 22.8 in. (57.9 cm) 33.2 in. (84.3 cm) 33.2 in. (84.6 cm) 40.6 in. (16.8 cm) 21.8 in. (55.4 cm) 33.3 in. (84.6 cm) 33.2 in. (84.6 cm) 21.8 in. (55.4 cm) 33.3 in. (84.6 cm) 33.2 in. (84.6 cm) 21.8 in. (55.4 cm) 33.3 in. (84.6 cm) 21.8 in. (55.4 cm) 33.3 in. (84.6 cm) 33.2 in. (84.6 cm) 21.8 in. (55.4 cm) 33.3 in. (84.6 cm) <	Specifications	75806MA	79806MA	812MA	75812MA	79812MA
Max Working Pressure 25 PSI (1.72 bar) 25 PSI (1.72 bar) 10 PSI (0.6 bar) 10 PSI (0.6 bar) 10 PSI (0.6 bar) Slean Pressure Drop 1.0 PSI (0.06 bar) 1.25 PSI (0.08 bar) 3.2 PSI (0.2 bar) 3.3 PSI (0.2 bar) 6.0 PSI (0.41 bar) Replacement Filter (2) RK 22788* (3) RK 22788* RK 22610** (2) RK 22610** (3) RK 22610** Reight 22.8 in. (57.9 cm) 22.8 in. (57.9 cm) 33.2 in. (84.3 cm) 33.2 in. (84.3 cm) 33.2 in. (84.3 cm) Width 21.8 in. (55.4 cm) 33.3 in. (84.6 cm) 6.6 in. (16.8 cm) 21.8 in. (55.4 cm) 33.3 in. (84.6 cm) Depth 16.0 in. (40.6 cm) 16.0 in. (40.6 cm) 8.9 in. (22.6 cm) 16.0 in. (40.6 cm) 16.0 in. (40.6 cm) Weight (approx.) 52 lbs (23.6 kg) 79 lbs (35.8 kg) 36 lbs (16.3 kg) 89 lbs (40.4 kg) 133 lbs (60.3 kg) Sump Capacity 2 gal (7.6 l) 2.9 gal (11.0 l) 1 gal (3.8 l) 2 gal (7.6 l) 2.9 gal (11.0 l) Service Clearance (above) 12.0 in. (30.5 cm) 12.0 in. (30.5 cm) 12.0 in. (30.5 cm) 12.0 in. (30.5 cm) 4.0 in (10.2 cm) 4.0 in (10.2 cm)	Maximum Flow Rate	720 GPH (2725 LPH)	1080 GPH (4088 LPH)	720 GPH (2725 LPH)	1440 GPH (5451 LPH)	2160 GPH (8176 LPH)
1.0 PSI (0.06 bar) 1.25 PSI (0.08 bar) 3.2 PSI (0.2 bar) 3.3 PSI (0.2 bar) 6.0 PSI (0.41 bar)	Fuel Ports	1" NPT	1" NPT	1" NPT	1" NPT	1 1/4" NPT
Replacement Filter (2) RK 22788* (3) RK 22788* RK 22610*** (2) RK 22610*** (3) RK 22610*** Reight 22.8 in. (57.9 cm) 22.8 in. (57.9 cm) 33.2 in. (84.3 cm) 33.2 in. (84.3 cm) 33.2 in. (84.3 cm) 33.2 in. (84.3 cm) 33.3 in. (84.6 cm) 21.8 in. (55.4 cm) 33.3 in. (84.6 cm) 21.8 in. (55.4 cm) 33.3 in. (84.6 cm) 33.3 in. (84.6 cm) 21.8 in. (55.4 cm) 33.3 in. (84.6 cm) 33.3 in. (84.6 cm) 21.8 in. (55.4 cm) 33.3 in. (84.6 cm) 33.3 in. (84.6 cm) 36.6 in. (16.8 cm) 21.8 in. (55.4 cm) 33.3 in. (84.6 cm) 36.6 in. (16.8 cm) 21.8 in. (55.4 cm) 33.3 in. (84.6 cm) 36.6 in. (16.8 cm) 21.8 in. (55.4 cm) 33.3 in. (84.6 cm) 36.6 in. (16.8 cm) 21.8 in. (55.4 cm) 33.3 in. (84.6 cm) 36.6 in. (16.8 cm) 21.8 in. (55.4 cm) 33.3 in. (84.6 cm) 36.6 in. (16.8 cm) 21.8 in. (55.4 cm) 33.3 in. (84.6 cm) 36.6 in. (16.8 cm) 21.8 in. (55.4 cm) 33.3 in. (84.6 cm) 36.6 in. (16.8 cm) 21.8 in. (55.4 cm) 33.3 in. (84.6 cm) 36.6 in. (16.8 cm) 21.8 in. (55.4 cm) 33.3 in. (84.6 cm) 36.6 in. (16.8 cm) 21.8 in. (55.4 cm) 36.6 in. (16.8 cm) 21.8 in. (55.4 cm) 36.6 in. (16.8 cm)	Max Working Pressure	25 PSI (1.72 bar)	25 PSI (1.72 bar)	10 PSI (0.6 bar)	10 PSI (0.6 bar)	10 PSI (0.6 bar)
Aleight 22.8 in. (57.9 cm) 22.8 in. (57.9 cm) 33.2 in. (84.3 cm) 33.2 in. (84.3 cm) 33.2 in. (84.3 cm) Vidth 21.8 in. (55.4 cm) 33.3 in. (84.6 cm) 6.6 in. (16.8 cm) 21.8 in. (55.4 cm) 33.3 in. (84.6 cm) Depth 16.0 in. (40.6 cm) 16.0 in. (40.6 cm) 8.9 in. (22.6 cm) 16.0 in. (40.6 cm) 16.0 in. (40.6 cm) Veight (approx.) 52 lbs (23.6 kg) 79 lbs (35.8 kg) 36 lbs (16.3 kg) 89 lbs (40.4 kg) 133 lbs (60.3 kg) Sump Capacity 2 gal (7.6 l) 2.9 gal (11.0 l) 1 gal (3.8 l) 2 gal (7.6 l) 2.9 gal (11.0 l) Service Clearance (above) 12.0 in. (30.5 cm) 4.0 in (10.2 cm) 4.0 in (10.2 cm) 4.0 in (10.2 cm) 4.0 in (10.2 cm)	Clean Pressure Drop	1.0 PSI (0.06 bar)	1.25 PSI (0.08 bar)	3.2 PSI (0.2 bar)	3.3 PSI (0.2 bar)	6.0 PSI (0.41 bar)
Vidth 21.8 in. (55.4 cm) 33.3 in. (84.6 cm) 6.6 in. (16.8 cm) 21.8 in. (55.4 cm) 33.3 in. (84.6 cm) Depth 16.0 in. (40.6 cm) 16.0 in. (40.6 cm) 8.9 in. (22.6 cm) 16.0 in. (40.6 cm) 16.0 in. (40.6 cm) Veight (approx.) 52 lbs (23.6 kg) 79 lbs (35.8 kg) 36 lbs (16.3 kg) 89 lbs (40.4 kg) 133 lbs (60.3 kg) Sump Capacity 2 gal (7.6 l) 2.9 gal (11.0 l) 1 gal (3.8 l) 2 gal (7.6 l) 2.9 gal (11.0 l) Service Clearance (above) 12.0 in. (30.5 cm) 4.0 in (10.2 cm) 4.0 in (10.2 cm) 4.0 in (10.2 cm) 4.0 in (10.2 cm)	Replacement Filter	(2) RK 22788*	(3) RK 22788*	RK 22610**	(2) RK 22610**	(3) RK 22610**
Depth 16.0 in. (40.6 cm) 16.0 in. (40.6 cm) 8.9 in. (22.6 cm) 16.0 in. (40.6 cm) 16.0 in. (40.6 cm) Veight (approx.) 52 lbs (23.6 kg) 79 lbs (35.8 kg) 36 lbs (16.3 kg) 89 lbs (40.4 kg) 133 lbs (60.3 kg) Sump Capacity 2 gal (7.6 l) 2.9 gal (11.0 l) 1 gal (3.8 l) 2 gal (7.6 l) 2.9 gal (11.0 l) Service Clearance (above) 12.0 in. (30.5 cm) 4.0 in (10.2 cm) 4.0 in (10.2 cm) 4.0 in (10.2 cm) 4.0 in (10.2 cm)	Height	22.8 in. (57.9 cm)	22.8 in. (57.9 cm)	33.2 in. (84.3 cm)	33.2 in. (84.3 cm)	33.2 in. (84.3 cm)
Weight (approx.) 52 lbs (23.6 kg) 79 lbs (35.8 kg) 36 lbs (16.3 kg) 89 lbs (40.4 kg) 133 lbs (60.3 kg) Sump Capacity 2 gal (7.6 l) 2.9 gal (11.0 l) 1 gal (3.8 l) 2 gal (7.6 l) 2.9 gal (11.0 l) Service Clearance (above) 12.0 in. (30.5 cm) 4.0 in (10.2 cm) 4.0 in (10.2 cm) 4.0 in (10.2 cm) 4.0 in (10.2 cm)	Width	21.8 in. (55.4 cm)	33.3 in. (84.6 cm)	6.6 in. (16.8 cm)	21.8 in. (55.4 cm)	33.3 in. (84.6 cm)
Sump Capacity 2 gal (7.6 l) 2.9 gal (11.0 l) 1 gal (3.8 l) 2 gal (7.6 l) 2.9 gal (11.0 l) Service Clearance (above) (below) 12.0 in. (30.5 cm) 4.0 in (10.2 cm)	Depth	16.0 in. (40.6 cm)	16.0 in. (40.6 cm)	8.9 in. (22.6 cm)	16.0 in. (40.6 cm)	16.0 in. (40.6 cm)
Service Clearance (above) (below) 12.0 in. (30.5 cm)	Weight (approx.)	52 lbs (23.6 kg)	79 lbs (35.8 kg)	36 lbs (16.3 kg)	89 lbs (40.4 kg)	133 lbs (60.3 kg)
(below) 4.0 in (10.2 cm) 4.0 in (10.2 cm) 4.0 in (10.2 cm) 4.0 in (10.2 cm)	Sump Capacity	2 gal (7.6 l)	2.9 gal (11.0 l)	1 gal (3.8 l)	2 gal (7.6 l)	2.9 gal (11.0 l)
	Service Clearance (above)	12.0 in. (30.5 cm)	12.0 in. (30.5 cm)	12.0 in. (30.5 cm)	12.0 in. (30.5 cm)	12.0 in. (30.5 cm)
Substituting the sample -40° to $+255^{\circ}$ F (-40° to $+124^{\circ}$ C)	(below)	4.0 in (10.2 cm)	4.0 in (10.2 cm)	4.0 in (10.2 cm)	4.0 in (10.2 cm)	4.0 in (10.2 cm)
	Ambient Temp Range	-40° to +255°F (-40° to +124°C)				

^{*} RK 22788 – Replacement filter kit (contains one each of 4021 and 4022 filter and a lid gasket; 75806MA requires 2 kits; 79806MA requires 3 kits).

^{**} RK 22610 - Replacement filter kit (contains one each of 8021 and 8022 filter and a lid gasket; 75812MA requires 2 kits; 79812MA requires 3 kits).



FB0-10 and FB0-14

Racor's FBO-10 and FBO-14 filter assemblies are designed to meet tough hydrocarbon refueling conditions and provide for ease of filter change-outs. The FBO assemblies can handle flow rates from 18 to 53 GPM (68 to 201 LPM) depending on filter specified and fuel being filtered.

The slotted locking ring collar attaches the filter housing to the aluminum die cast filter head with four bolts. Metal hand knobs are provided for ease of —maintenance.

Powder coated components capable of 150 PSI @ 240°F max design pressure.

Steel filter bowl assembly, a manual vent valve, and a manual drain valve help provide ease of service—especially significant given the FBO assembly's wide range of installations, including aviation fuel trucks, aviation fueling cabinets, diesel fuel dispensing systems, marine fuel docks, and fuel systems on large diesel engines. 1 1/2" NPT inlet and outlet.



Specifications	FBO-10-MA FBO-14-MA			
Fuel Ports	1 1/2" NPT 1 1/2" NPT			
Max. Flow Rate	18 to 53 GPM (68 to 201 LPM) depending on filter specified and fuel filtered			
Max. Working pressure	150 PSI @ 240°F (10.3 bar @ 115°C)			
Clean Pressure Drop	1 PSI (0.07 bar) 1 PSI (0.07 bar)			
Height	18.8 in. (47.8 cm) 22.6 in. (57.4 cm)			
Width	8.6 in. (21.8 cm) 8.6 in. (21.8 cm)			
Depth	8.6 in. (21.8 cm) 8.6 in. (21.8 cm)			
Weight (approx.)	13 lbs (5.9 kg) 16 lbs (7.3 kg)			
Service Clearance	12.0 in. (30.5 cm) 16.0 in. (40.6 cm)			
Ambient Temp Range	-40° to +255°F (-40° to +124°C)			
Max Fuel Temperature	190°F (88°C)			

FBO Replacement Filter Options

Water Separator

Water separator filters remove water and contaminants from hydrocarbon fuel streams and are the most popular filters.

Silicone Treated

Silicone treated fuel filters remove particle contaminants down to one micron. Silicone filters can also be used upstream, before a fuel filter/ water separator, to extend filter life.

Water Absorber

Water absorber filters absorb water and filter out contaminants from diesel fuel and other hydrocarbon streams.

FB0	Micron Rating	Water Separator	Silicone Treated (pre-filter)	Water Absorber
	1	FB0 60327	FBO 60330	FB0 60333
FBO-10	5	FBO 60328	FBO 60331	FBO 60334
(6 X 10 Filter)	10	FB0 60353	FBO 60354	FB0 60355
	25	FBO 60329	FBO 60332	FBO 60335
	1	FBO 60336	FBO 60339	FB0 60342
FBO-14	5	FB0 60337	FBO 60340	FB0 60343
(6 X 14 Filter)	10	FBO 60356	FBO 60357	FB0 60358
	25	FBO 60338	FBO 60341	FB0 60344

Fuel Polishing Carts





Specifications	FC-16-25	FC-10-1	
Application	power generation, fuel transfer, and fuel storage		
Replacement Filter*	FBO 60338 FBO 60328		
Flow Rate	Up to 16 GPM	Up to 10 GPM	
Maximum Pressure Rating	150 PSI (10 bar)		
Height	40.7 in. (103.8 cm)	33.8 in. (85.8 cm)	
Width	25.5 in. (64.8 cm)	26.7 in. (67.8 cm)	
Length	19.8 in. (50.3 cm)	18.9 in. (48.0 cm)	
Weight (dry)	107 lbs (48.5 kg) 125 lbs (56.7 kg)		
Max. Fuel Operating Temperature	100° F (38° C)		

^{*}For additional replacement element options see chart on pg 16.

Features

	FC-16-25	FC-10-1
Enclosed Cart		•
2 Wheel Cart	•	•
Available Bypass Valve for fluid transfer only	•	•
Holding Tank		•
Additional Mesh Strainer		•
FB0-10		•
FB0-14	•	
5 micron element		•
25 micron element	•	
120V Power Requirement		•
110V Power Requirement	•	
Hose Kit/Wands	•	•

Crankcase Filtration

In a robust, compact package, the patented Racor Closed Crankcase Ventilation (CCV) Filter Systems provide superior oil coalescence and crankcase pressure control under the most severe conditions.

CCV systems eliminate crankcase emissions and provide a cleaner engine environment by performing the following functions:

- They reduce oil consumption by separating the oil from crankcase gases and returning the oil to the sump.
- The high-efficiency filter prevents fouling of the turbocharger and after-cooler.
- Keeps engine compartment and components clean.
- Filtered crankcase gas is returned to the engine intake system for re-combustion instead of polluting the environment.

The only routine maintenance required for the Racor Closed Crankcase Ventilation filter system is filter replacement. Typical service life of the high-performance filter in diesel applications is 750 hours. Some variations in service life occur depending on load profile, engine wear condition, flow, aerosol mass concentration of crankcase emissions, and soot concentration.











Specifications	CCV45 Series	CCV60 Series	CCV80 Series	CCV120 Series
Bypass Assembly Series	CCV4500	CCV6000	CCV8000	CCV12000
Non-Bypass Assembly Series	CCV4501	CCV6001	CCV8001	CCV12001
Maximum Flow Rate	10 CFM (283 LM)	20 CFM (566 LM)	40 CFM (1133 LM)	50 CFM (1416 LM)
Maximum Engine Rating	400 HP (298.3 KW)	800 HP (596.6 KW)	1600 HP (1193.1 KW)	2000 HP (1491.4 KW)
Inlet/Outlet Port Size	1 3/16"-12 STOR	1 5/8"-12 STOR	1 7/8"-12 STOR	1 7/8"-12 STOR
Weight (approx,)	3.3 lbs (1.5 kg)	5.0 lbs (2.3 kg)	8.7 lbs (3.9 kg)	9.3 lbs (4.2 kg)
Replacement Filter Media Density: Low	CCV55248-04	N/A	N/A	N/A
Replacement Filter Media Density: High	CCV55248-08	CCV55274-08	CCV55222-08	CCV55222-12-08
Replacement Filter Media Density: Ultra	CCV55248-10	CCV55274-10	CCV55222-10	CCV55222-12-10
Housing Material	Die cast head, glass-filled nylon and black powder epoxy-coated steel bowl.	Die cast head, glass-filled nylon and black powder epoxy-coated steel bowl.	Die cast head, glass-filled nylon and black powder epoxy-coated steel bowl.	Die cast head, glass-filled nylon and black powder epoxy-coated steel bowl.
Engine Block Check Valve Return Fitting	1/4" NPT	1/4" NPT	3/8" NPT	3/8" NPT
Swivel Fitting (Qty.)	#6 JIC (2 pcs.)	#6 JIC (2 pcs.)	#8 JIC (2 pcs.)	#8 JIC (2 pcs.)
Oil Drain Hose I.D.	0.375 in. (0.95 cm)	0.375 in. (0.95 cm)	0.5 in. (1.27 cm)	0.5 in. (1.27 cm)

Units can be manifolded to handle higher flow rates.

For complete product information, please see brochure 7790.

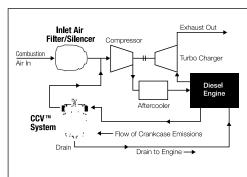
Reduce Emissions

Clean Up Engine Rooms and Engines

Marine diesel engines can benefit from the installation of a combination Racor Closed Crankcase Ventilation (CCV) and Air Filter/Silencer System. The CCV contains Racor's high-performance Vaporbloc $^{\mathsf{TM}}$ filter made of depth-loading, micro-glass fiber coalescing media. The marine Air Filter/Silencer (AF) contains a washable media and is ruggedly built to provide an extended service life.

How the Systems Work

The engine crankcase breather is connected to the inlet of the Racor CCV assembly. The CCV outlet is connected to the engine's combustion air inlet via an air intake connector where filtered blowby gas is recycled through the combustion process. Oil collected in the CCV sump is returned to the crankcase through a hose and a drain check valve.



Marine Engine Application Worksheet

In order to determine the correct Racor CCV system for a particular application, certain engine information is required. A complete kit is composed of the following:

- 1. Racor CCV assembly
- 2. Fitting/Hose Kit
- **3.** Air Intake Connector (Tap Sleeve or Marine Air Filter/Silencer Assembly)

1 Select the Racor CCV Assembly:

Racor CCV application is determined by crankcase flow in cubic feet per minute or CFM. Flow on new engines is low but as the engine wears on, the CFM increases. Select the correct Racor CCV model by dividing the engine horsepower output by 40.

Example: CAT 3116/260HP ÷ 40 = 6.5 CFM, select CCV4500 CAT 3406/525HP ÷ 40 = 13.13 CFM, select CCV6000

Maximum Flow Rate		
CCV Model	Flow	
CCV4500	10 CFM (283 l/m)	
CCV6000	20 CFM (566 I/m)	
CCV8000	40 CFM (1133 I/m)	
CCV12000	50 CFM (1416 I/m)	



CCV units are designed to handle crankcase flow rates of up to 50 CFM (1416 l/m). Traditionally, the crankcase flow rate can be calculated as follows: Rated horsepower ÷ 40 = cubic feet per minute (CFM). This formula can only be used as a guide since recent improvements in piston design have produced engines with higher horsepower and lower blowby flow rates. The blowby flow rate of a worn engine, at time of overhaul, is generally double the flow rate when the engine is new. The flow rate of a worn engine is factored into the formula. **Note**: Specify left or right-hand inlet when ordering.



Air Filter/Silencers

The Racor Marine Air Filter removes contaminants introduced into the air from both outside and inside the vessel. Sand, salt, carpet fibers, and other contaminants are trapped in the oil-impregnated Vaporbloc™ filter media. The unique silencer housing design reduces turbo noise. An integral hose connection on the housing routes the clean blowby from the CCV back into the engine.

- A pop-up style indicator on the CCV assembly, alerts the operator of a bypass condition and the need for a CCV Vaporbloc™ filter change.
- Air Filter/Silencer comes standard with an integral vent port for CCV connection.
- Air filter media is washable; a cleaning kit is available.
- Optional tap sleeves for easy connection of existing air cleaner to CCV assembly.
- Prevents turbo and intercooler fouling.



Cummins QSM11 marine engine with CCV cutaway



John Deere Marine PowerTech engine with Racor CCV/AF System



Marine Air Filter/Silencer (AF) System

2 Select a Fitting/Hose Kit:

Fitting/Hose Kits come with both fittings and enough hose for the inlet and outlet sides of the Racor CCV assembly. Racor CCV filter units require straight thread o-ring hose barb fittings available only from Racor distributors. In order to determine the correct application, you will need to know the quantity and the outside diameter of engine breather(s)/hose connection. Fitting/Hose Kits are available in various sizes and hose configurations.

3 Air Intake Connector — Select A, B, or C, Depending on Application:

A. Tap Sleeve

Tap sleeves connect the Racor CCV outlet to the engine's air intake. Determine the inside diameter of the hose between the turbo and the air cleaner. This will determine the outside diameter of the tap sleeve required for completion of the installation of your Racor CCV system. Verify all dimensions required of the tap sleeve before ordering.

Example: John Deere #4045T — Hose between turbo and air cleaner is 4" inside diameter. Correct tap sleeve is CCV40100, which is 4" outside

diameter with a 1" OD hose barb.

Tap Sleeves



B. Hump Hose Fittings:

Use these with existing air cleaner-toturbo rubber adapters.

_							
	Tap Sleeve	Dimensions					
		0. D.	Length	Hose Barb			
	CCV30100	3 in.	5 in.	1 in.			
	CCV40100	4 in.	5 in.	1 in.			
	CCV50125	5 in.	6 in.	1.1/4 in.			
	CCV60125*	6 in	6 in	1 1/4 in			

*Note: CCV60125 includes a 1 1/4" x 1 1/2" bushing (connects to 1 1/2" ID hose).

Part Number	Hose
CCV55540	3/4 in.
CCV55113	1 in.
CCV55114	1 1/4 in.
CCV55115	1 1/2 in.



C. Marine Air Filter Silencer Assembly.

In order to determine the correct marine air filter application, you will need to know the engine's marine air filter rating (AFR) and provide the hose connection to turbo. Choose the correct marine air filter application per the following guideline. Verify that the marine air filter dimensions will fit into your engine room.

4-cycle engines: $AFR = HP \times 2.0$ 2-cycle engines: $AFR = HP \times 2.5$

Maximum Flow Rate					
Marine Air Filter Air Flow Rate					
AF M408512	800 CFM (377 l/s)				
AF M501012	1200 CFM (566 I/s)				
AF M601212	1600 CFM (755 I/s)				
AF M701212	2000 CFM (944 I/s)				

Note: If AFR is close to maximum capacity of the marine air filter as listed above, use the next size larger.

Example: DDC 12V92TA DDEC (2-cycle - twin turbo):

826 hp x 2.5 = 1032.5 AFR per turbo = (2) AF M501012 1110 hp x 2.5 = 1387.5 AFR per turbo = (2) AF M601212

CAT 3196 (4-cycle - twin turbo):

660 hp x 2.0 = 1320.0 AFR = (1) AF M 601212

Marine Air Filters (AF) typically correspond with the following CCV models, see chart.

Marine Air Filter	CCV Model
AF M408512	CCV4500
AF M501012	CCV4500 or CCV6000
AF M601212	CCV8000
AF M701212	CCV12000

Air Filter/Silencer









Specifications	AF M408512	AF M501012	AF M601212	AF M701212**
Max. Air Flow*	800 CFM (378 l/s)	1200 CFM (566 l/s)	1600 CFM (755 l/s)	2000 CFM (944 I/s)
Outlet Diameter	4.0 in. (10.2 cm)	5.0 in. (12.7 cm)	6.0 in. (15.2 cm)	7.0 in. (17.8 cm)
Filter	AF M8040	AF M8050	AF M8060	AF M8070
Length	12.5 in. (31.8 cm)			
Depth	9.6 in. (24.4 cm)	11.5 in. (29.2 cm)	13.5 in. (34.3 cm)	13.5 in. (34.3 cm)
Hose Barb Size	1.0 in. (2.5 cm)	1.25 in. (3.2 cm)	1.25 in. (3.2 cm)	1.0 in. (2.5 cm)
Weight	4.2 lbs (1.9 kg)	5.0 lbs (2.3 kg)	8.0 lbs (3.6 kgs)	8.0 lbs (3.6 kgs)

Operating Temperature $-40^{\circ} \text{ to } +240^{\circ} \text{F (} -40^{\circ} \text{ to } +116^{\circ} \text{C)}$

^{*}Values given are cubic feet per minute (CFM) and liters per second (l/s). **AF M701212-01 is available with a 1.25 in. hose barb.



Racor Part Number	Dimensions D x H x D
AF M8145	10 x 8 x 10
AF M8121	7.5 x 6 x 7.5
AF M8122	7.5 x 7 x 7.5
AF M8126	7.5 x 10 x 7.5
AF M8010	3" Air Separator
AF M8153	12 x 12 x 12
AF M8037	9 x 14 x 6.875
AF M8047	10 x 14 x 7
AF M8152	12 x 7 x 12
AF M8157	12 x 14 x 12
AF M8026	7.5 x 10 x 5.125
AF M8025	7.5 x 8 x 5.125
AF M8034	9 x 9 x 7
AF M8033	9 x 12 x 6.88
AF M8134	9 x 9 x 9
AF M8133	9 x 12 x 9

Air Filter Replacements

Racor offers direct replacements for the intake air filter portion of competitive air filters/silencers. Also available is the replacement filter for the vacuum limiter air separator.

The filter media for all replacement filters is an oil-impregnated cotton gauze and is sandwiched between pleated, epoxy-coated aluminum wire-mesh with polyurethane sealing surfaces. This product is cleanable and must be oiled before re-using.

Washing and Re-oiling Kit



AF M82006



How They Work



LG50 (for gasoline)

Stage 1: Venting tank fuel is diffused by the flow diverter and air is allowed to bypass the diverter. Fuel is directed back into the fuel tank.

Stage 2:

Vapor collects on the interior surfaces and coalesces. The fuel returns downward by gravity and air continues up and out of the unit.



LG100 (for diesel/gasoline) Stage 1:

Venting tank fuel is diffused by the flow diverter and air is allowed to bypass the diverter. Fuel is directed back into the fuel tank.

Stage 2:

Fuel de-foams through a fine wire mesh screen which filters out large contaminates. Under the screen, the fuel collects temporarily until it can freely flow back to the fuel tank.

Stage 3:

Vapor collects on the interior surfaces and coalesces. The fuel returns downward by gravity and air continues up and out of the unit.

Note: The safety relief valve includes a floating check ball which will not permit a large in-rush of fuel to bypass. In the event of internal pressure reaching 2.4 PSI (0.17 bar), the spring will compress and open the safety seat.

Eliminate Fuel Vent
Line Overflow
During Refueling



ECO Friendly

Next time you fill up, watch your fuel vent line. A typical refueling will send up to half a gallon or more of fuel spilling overboard. Fuel spillage is not only expensive, it's absolutely deadly to fragile lakes, rivers, and waterways. Also, USCG and

other regulations prohibit the discharge of oils with civil and criminal penalties.

Installed in the fuel tank vent line, the Racor Fuel/Air Separator efficiently separates air from fuel forced into the line. Air is vented, and all fuel is returned to the tank. The Fuel/Air Separator captures fuel normally discharged due to agitation and thermal expansion up to 2.4 PSI (0.17 bar). It also eliminates damage to expensive striping, labels, and protects finishes from fuel stains. The unit is also maintenance free—there's nothing to rust or corrode.

The Racor Fuel/Air Separator fits neatly into your vent line, actually replacing a section of the line and fittings are included with each kit. One Fuel/Air Separator unit is required for each vent line. Fuel/Air Separators fit 5/8" vent lines, 1/2" fittings are available.





Specifications	LG50	LG100
Application: Gasoline Diesel	Yes No	Yes Yes
Maximum Air Flow	12 CFM (340 I/m)	17 CFM (481 I/m)
Hose Barb ¹	5/8"	5/8"
Thermal Expansion	Up to 2.4 PSI (0.17 bar)	Up to 2.4 PSI (0.17 bar)
Height	6.0 in. (15.2 cm)	9.8 in. (24.9 cm)
Diameter	1.8 in. (4.6 cm)	4.0 in. (10.2 cm)
Weight (dry)	1.2 lbs (0.5 kg)	1.6 lbs (0.7 kg)

Notes: 1 Order part RK 50033 for 1/2" NPTF threaded fitting)

Marine Rated Hose

No-Skive Hose and Fittings

- No-Skive hose and fittings do not require removal of the outer hose cover, eliminating premature failure caused by skiving too long or short.
- Use of No-Skive hose and fittings keeps outer cover intact, protecting vulnerable wire wrap during fitting assembly.
- Packaged in 350-foot reels or 50-foot kits.
- Cushioned grip increases hose life – supporting cushion of compressed rubber between gripping threads on fitting reduces wire movement, minimizing stress.
- High-tensile steel wire braid.
- Corrosion Protection steel wire braid of No-Skive hose is never exposed because outer rubber cover is not removed before assembling fitting.
- No-Skive fittings allow socket threads to penetrate outer hose cover, and grip the wire braid of the hose.
- Simple two step assembly—attach socket to hose, thread nipple to socket.
- Passed 2 1/2 minute fire test.
- 500 PSI working pressure.

Parker Marine Hose is a USCG-rated hose for gasoline, diesel, lube oil, and hydraulic systems for commercial and recreational applications.

It delivers test-proven performance in a wide operating temperature range and constant working pressure. It is of a long-lasting reinforced construction, kink and cut resistant, and compatible with a variety of standard 100R5 fittings.



Fire-Resistant Marine Hose Meets SAE J1527, Type A, Class 1, and SAE J1942 Standards

















Part Number	Hose	e I.D.	Hose	0.D.	Working	Pressure	Burst P	ressure	Min. Ben	d Radius	Weight (per foot)	Inches o	f Mercury
	in.	cm	in.	cm	PSI	mPa	PSI	mPa	in.	cm	lbs/ft	kg/m	Hg	kPa
CGH-5	1/4	0.6	0.6	1.5	500	3.4	2000	13.8	1	2.5	0.19	0.09	20	68
CGH-6	5/16	.8	0.7	1.8	500	3.4	2000	13.8	1 1/4	3.2	0.23	0.10	20	68
CGH-8	13/32	1.0	0.8	2.0	500	3.4	2000	13.8	1 3/4	4.5	0.28	0.13	20	68
CGH-10	1/2	1.3	0.9	2.3	500	3.4	2000	13.8	2 1/4	5.7	0.39	0.18	20	68
CGH-12	5/8	1.6	1.1	2.8	500	3.4	2000	13.8	2 3/4	7.0	0.47	0.21	20	68
CGH-16	7/8	2.3	1.2	3.0	500	3.4	2000	13.8	3 1/2	8.9	0.41	0.19	20	68



Stainless Steel WIF Probe

- ABS Marine Type Approved, Cert. #11-HS800012-PDA.
- UL Marine Listed, 168Y.
- Meets requirements of ISO19921 fire resistance test.
- Robust 303 stainless steel and ceramic design.
- One inch (1") hex drive body, over 3 in. (7.6 cm) long.
- 1/2"-20 straight threads with SAEJ1926 sealing design.
- FKM o-ring material for durable service life.
- Detachable Packard GT-Series connector and 36" long wiring loom.

Water Detection Probes

Stainless Steel Water In Fuel (WIF) Probe

The new all-steel and ceramic water in fuel (WIF) probe was designed to meet new IMO Marine Requirements. Racor's new RK23191 water probe can be used with all of our American Bureau of Shipping (ABS) and Underwriters Laboratories, Inc. (UL) Marine products. This passive probe design has a 303 stainless steel housing which captivates a ceramic insulator and stainless probe tip. The housing features a durable plastic connector housing to attach to an external pigtail harness with yellow and black 18 AWG wires (no polarity).

Water Probes

Racor offers a wide selection of water-in-fuel (WIF) detection systems, each designed for specific filter assemblies and installation requirements.

Water probes simply provide metal pin tip entry into a water collection bowl. Some contain no active electronics and require an external electronic detection module to detect water.

Electronic Detection Modules

Detection modules have internal electronics that pass a small current across special metal pins. When water bridges the pin tips, a solid state switch is activated allowing a larger current to flow to drive a light or provide a signal to an engine computer. Electronic detection modules will automatically reset once water is drained away from the probe tips.

Detailed instructions are supplied with every WIF sensor and electronic detection module.



Specifications	RK 55484	RK56235	RK56140-01	RK55617	RK30880E**	RK30880-03**	RK 30964	RK 21069	
Mating Connector	Delphi Packard 12162000	Delphi Packard 12162000	Delphi Packard 12162000	N/A	Racor 22556	Yazaki 7283-7031-10	None	None	
Thread Size	1/2"-20 UNF								
Volts	12 or 24	12 or 24	12	12	12 or 24	12 or 24	12 or 24	12 or 24	
Probe Tips	Gold Plated Brass	Gold Plated Brass	Beryllium Copper	Beryllium Copper	Beryllium Copper	Beryllium Copper	Stainless Steel	Stainless Steel	
Wire Length (L)	8.0 in. (20.3 cm)	4.0 in. (10.2 cm)	6.0 in. (15.2 cm)	8.7 in. (22.1 cm)	8.0 in. (20.3 cm)	11.0 in. (27.9 cm)	8.0 in. (20.3 cm)	8.5 in. (21.6 cm)	
Internal Resistor	220K ohm	220K ohm	220K ohm	82.5K ohm	Amplifier	Amplifier	None	None	
Application	Cummins	-	John Deere	Cummins	All	Hino	All	All	
Output	-	-	-	-	To Ground	To Ground	-	-	

^{**} These WIF probes have a built-in water detection module.

Water Detection Modules & Kits

Racor Water Detection Kits are available in a wide selection for various installation requirements. Under-dash, in-dash, and remote mount, these solid-state units may be used with any Racor fuel filter/water separator and water probe. They are manufactured using the highest quality materials and

are all 100% electrically tested. An electronic detection module analyzes electrical resistance at the water probe and determines if water is present. If so, the detection module operates to indicate water, based on its features listed below. All units reset automatically after water is removed (unless specified).

Caution: The water probe and detection modules work with 12 or 24 volts, direct current only and should never be wired to other brand modules or household 110 or 220 volts, alternating current. Use the guide below to find the correct detection module for your application.

Part Number	Description	Voltage	Image
RK 12870	Under-dash water detection module. Light illuminates and alarm sounds when water is detected. Water must be drained to reset light and stop alarm. Plastic enclosure measures: 1.38" square x 1.25" deep. Water probe included.	12 vdc	
RK 12871	Same as above	24 vdc	
RK 20725	Under-dash mount water detection module. Light only. Green 'ON' lamp illuminates with power on. Red 'DRAIN' lamp illuminates when water is detected. Initial power-up self diagnosis feature and circuit protection included. Plastic enclosure measures: 2.75" x 1" x 1.5". Water probe included.	12 vdc	
RK 20725-24	Same as above	24 vdc	4.
RK 20726	2" gauge-type water detection module. Light and audio. Red 'DRAIN' lamp illuminates and horn sounds when water is detected. Initial power-up self diagnosis feature and circuit protection included. Plastic case, satin black dial with white lettering. Water probe included.	12 or 24 vdc	
RK 11-1570 ¹	2" gauge-type water detector and filter restriction module. Includes pre-set vacuum switch (7 inHg), connector, and outlet adapter fitting. Red 'DRAIN' or 'CHANGE FILTER' lamp illuminate and horn sounds when water is detected. Water probe included.	12 or 24 vdc	
RK 14329	Remote detection unit sends 12 VDC hot (+) signal when an input ground signal (from a water probe or a vacuum switch—not included) is received. Must be used with a relay to power a horn or indicator lamp (if draw is over 1 amp). Plastic enclosure measures: 3" x 2.5" x .75"	12 vdc	
RK 14321	Same as above	24 vdc	
14332	Under-dash mounts same as RK 14329 but sends a ground (–) signal. Enclosure size is same as RK 20725 above.	12 vdc	
RK 20163	Vacuum Switch Kit Non-adjustable, 'Normally Open' contacts close at 7 inHg (3.4 PSI) 1/8"-27 NPT threads. For use with all models.	N/A	4
RK 21030	Vacuum Switch Connector Kit Molded connector with single 18 AWG., 18" blue wire lead.	N/A	
RK30880E	This kit includes new and enhanced detection electronics built into the probe body and works with 12 or 24 volt DC systems. Water probe and detection module all in one.	12 or 24 vdc	

Vacuum/Compound Gauge Kits

Vacuum and Compound (vacuum/pressure) gauges and related hardware are available to monitor filter condition. As the filter slowly becomes clogged with contaminants the restriction (resistance to flow) increases.

The fuel pump still tries to draw fuel (suction) but because of this restriction less fuel is delivered to the engine and instead more air is pulled from it (fuel degassing). These results can cause the engine to lose power and eventually stall.

By installing a vacuum gauge in your fuel system (on the outlet side of the Racor filter) visual monitoring of filter condition is possible at a glance. Note the position of the dial, or apply the 'red line' decal provided with most kits. This will assist in easy monitoring as filter efficiency begins to decrease when a filter change is necessary.

Note: Intervals of filter changeout may vary depending on fuel cleanliness. Always keep a spare Racor filter on hand.



¹ Clear collection bowl must have a 7/8" SAE port.

Accessories

Enhance Your Fuel Systems Performance and Ease of Service

When is My Engine Air Filter "Used Up?"

Because it performs so well, it is not uncommon for the engine air filter to appear as if it has reached its capacity. The only way to know when the engine air filter has reached it's capacity is to measure the restriction at service.

An effective way to verify restriction is with a filter restriction monitor. A restriction monitor will provide a quick and accurate assessment of the air filter's condition and remaining service life.



Standard Filter Monitor Part Numbers

Part Number	Range (In. water vac.)	Description
400033015 ^A	8-15 inHg (27-51 kPa)	Direct Mount
400033020 ^A	8-20 inHg (27-68 kPa)	Direct Mount
400033025 ^	8-25 inHg (27-85 kPa)	Direct Mount
014440001 ^	8-25 inHg (27-85 kPa)	Direct Mount w/ 90° Fitting
072604000 B	4-25 inHg (14-85 kPa)	Remote Mount
076248001	8-25 inHg (27-85 kPa)	Dash Mount

A Unit standard with a 1/8"-27 NPT straight fitting.

Part No.	Description	Tread Size	
7232-4	Adapter Fitting	1/8"MNPT x #4 (1/4") Hose	400
RK 19492	UL-Listed Brass Drain Valve	1/4" NPTF	*
RK19668	Vacuum Gauge, -30 to 0 "Hg, Panel Mount, (2) Brass Fittings	1/4" NPT	D
RK19669	Vacuum Gauge, -30 to 0 "Hg	1/4" NPT, Bottom Mount	©
RK19671	Vacuum Gauge, -30 to 0 "Hg, Stainless Steel T-handle	1/4" NPT, Bottom Mount	(6)

^B Unit standard with a 90° coupling and 10' hose.

Warning! Failure or improper selection or improper use of the products and/or systems described herein or related items can cause death, personal injury and property damage. This document and other information

from Parker Hannifin Corporation, its subsidiaries and authorized distributors provide product and/or system options for further investigation by users having technical expertise. It is important that you analyze all

aspects of your application and review the information concerning the product or system in the current product catalog. Due to the variety of operating conditions and applications for these products or systems, the user,

through its own analysis and testing, is solely responsible for making the final selection of the products and systems and assuring that all performance, safety and warning requirements of the applications are met.

The products described herein, including with limitation, product features, specifications, designs, availability and pricing, are subject to change by Parker Hannifin Corporation and its subsidiaries at any time without notice.



Parker Hannifin has become a world leader in motion and control technology by providing premier customer service. That's what our Product Information Center is all about. Our experienced agents are ready to provide you with the product identification and referral service you need. Emergency breakdown calls are relayed via pager to agents on call who will respond promptly. Non-emergency calls are recorded and answered the next business day.

By using the Language Line Service,
we can access interpreters for more
than 140 languages immediately.

do business with Parker.

Language Line Service

Handling non-English-speaking inquiries is not a problem!

Information encompassing 200

worldwide facilities, 400 product

lines, and 1,200 market segments

is at their fingertips. Our goal is to

make it as easy as possible for you to

Tap Into the Knowledge Network

Every agent has access to extensive computer databases referenced by part number and product category.

Product Information Center

U.S., Canada, Mexico call: 1-800-C-Parker (1-800-272-7537)

Fax: (440) 266-7400

E-mail: c-parker@parker.com

Hours: Monday - Friday 8:00 a.m. to 6:30 p.m. EST

Saturday 7:00 a.m. to 12:00 p.m. EST



• ISO/TS 16949: 2002 • ISO 14001: 2004
















Worldwide Filtration Manufacturing Locations

North America

Compressed Air Treatment

Gas Separation & Filtration Division

Airtek/Finite/domnick hunter/Zander Lancaster, NY 716 686 6400 www.parker.com/faf

Balston Haverhill, MA 978 858 0505 www.parker.com/balston

Engine Filtration

Racor

Modesto, CA 209 521 7860 www.parker.com/racor

Holly Springs, MS 662 252 2656 www.parker.com/racor

Hydraulic Filtration

Hydraulic & Fuel Filtration

Metamora, OH 419 644 4311 www.parker.com/hydraulicfilter

Laval, QC Canada 450 629 9594 www.parkerfarr.com

Velcon Colorado Springs, CO 719 531 5855 www.velcon.com

Process Filtration

domnick hunter Process Filtration SciLog

Oxnard, CA 805 604 3400 www.parker.com/processfiltration

Water Purification

Carson, CA

Village Marine, Sea Recovery, Horizon Reverse Osmosis

310 637 3400 www.parker.com/watermakers

Europe

Compressed Air Treatment

domnick hunter Filtration & Separation

Gateshead, England +44 (0) 191 402 9000 www.parker.com/dhfns

Parker Gas Separations

Etten-Leur, Netherlands +31 76 508 5300 www.parker.com/dhfns

Hiross Zander

Essen, Germany +49 2054 9340 www.parker.com/hzfd

Padova, Italy +39 049 9712 111 www.parker.com/hzfd

Engine Filtration & Water Purification

Racor

Dewsbury, England +44 (0) 1924 487 000 www.parker.com/rfde

Racor Research & Development

Stuttgart, Germany +49 (0)711 7071 290-10

Hydraulic Filtration

Hydraulic Filter

Arnhem, Holland +31 26 3760376 www.parker.com/hfde

Urjala, Finland +358 20 753 2500

Condition Monitoring Parker Kittiwake

West Sussex, England +44 (0) 1903 731 470 www.kittiwake.com

Process Filtration

domnick hunter Process Filtration Parker Twin Filter BV

Birtley, England +44 (0) 191 410 5121 www.parker.com/processfiltration

Asia Pacific

Australia

Castle Hill, Australia +61 2 9634 7777 www.parker.com/australia

China

Shanghai, China +86 21 5031 2525 www.parker.com/china

India

Chennai, India +91 22 4391 0700 www.parker.com/india

Parker Fowler

Bangalore, India +91 80 2783 6794 www.johnfowlerindia.com

Japan

Tokyo, Japan +81 45 870 1522 www.parker.com/japan

Korea

Hwaseon-City +82 31 359 0782 www.parker.com/korea

Singapore

Jurong Town, Singapore +65 6887 6300 www.parker.com/singapore

Thailand

Bangkok, Thailand +66 2186 7000 www.parker.com/thailand

Latin America

Parker Comercio Ltda. Filtration Division

Sao Paulo, Brazil +55 12 4009 3500 www.parker.com/br

Pan American Division

Miami, FL 305 470 8800 www.parker.com/panam

Africa

Aeroport Kempton Park, South Africa +27 11 9610700 www.parker.com/africa

© 2017 Parker Hannifin Corporation. Product names are trademarks or registered trademarks of their respective companies.





▲ WARNING: The products described in this catalog can expose you to chemicals including Diisononyl phthalate, Carbon black, which are known to the State of California to cause cancer. For more information go to www.P65Warnings.ca.gov.

